

2nd IEEC 2017

Easy Chair Paper Submission Process





Go to below mentioned link:

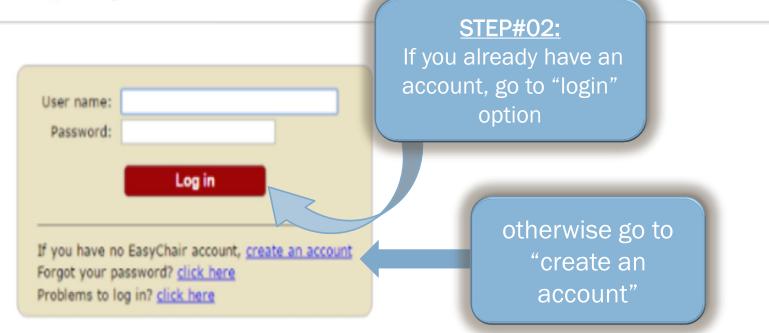
https://easychair.org/conferences/?conf=2ndleec2017





Log in to EasyChair for 2nd IEEC 2017

EasyChair uses cookies for user authentication. To use EasyChair, you should allow your browser to save cookies from easychair.org.



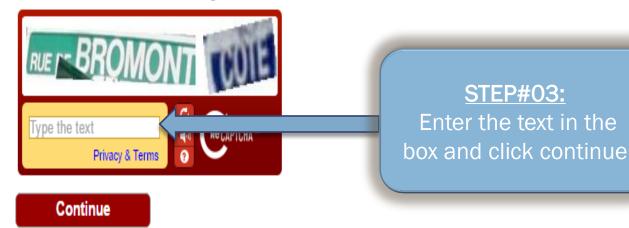
Create an EasyChair Account: Step 1



To use EasyChair, one should first create an account. The procedure for creating an account is the following.

- 1. You should type the text that you see in the image below and click on "Continue".
- 2. If you type the text correctly, you will be asked to fill out a simple form with your personal information.
- 3. After you filled out the form, EasyChair will send you an email with a link that you can use to complete the account creation.

Enter the text you see in the box. Doing so helps us to prevent automated programs from abusing this service. If you cannot read the text, click the reload image 🔽 next to the text.

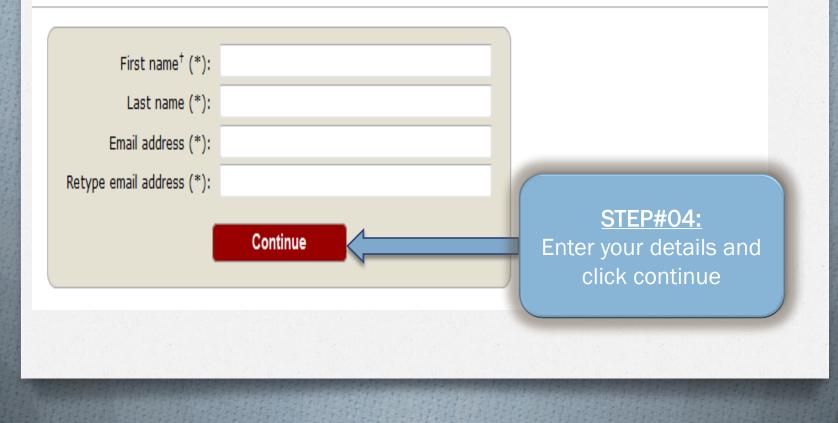


Create an EasyChair Account: Step 2

Please fill out the following form. The required fields are marked by (*)

Note that the most common reason for failing to create an account is an incorrect email address so please type your email address correctly.

TÉEC



<u>STEP#05:</u>

You will receive account confirmation email on your email address. Click on the link received in the email.

Account Application Received

We received your application. A mail with further instructions has been sent to the email a <your email address>

If You Do not Receive the Instructions

If you do not receive our mail with instruction on how to create an account, please read the following information. Our mail server normally sends all mail within a few seconds. The following is an incomplete list of possible reasons for the problem.

Incorrectly typed email address

This is still the most likely cause of delays.

Slow mail processing

Some mail servers process mail for a long time. For example, you mail server may spend a lot of time checking incoming mail for spam. "Reply-me" mail protection.

Some mailers, when receiving a mail from an unknown sender, ask the sender to send a mail with specific content to ensure that it has been sent by a human. Account-related emails in EasyChair are sent by a computer program, so if your email address uses such a protection, you will never get our mail. If you have such a protection and it is configurable, configure it to accept mail from the domain easychair.org.

Mail box problems and quotas

Some mail sent by EasyChair bounces back because the mail box of the receiver is over quota. Anti-spam filters

It is possible that your spam filters will classify our mail as spam. Please check your spam mail boxes. General connection problems

There might be general connection problems, for example your mail server may be unreachable for a long time.

Unfortunately, we have no resources to cope with all possible kinds of mail server (mis)behavior. If you believe you have a problem related to your mail server and want to solve it quickly, try to get and use an email address from one of major mail hosts, such as a Google Mail, Yahoo Mail, or Hotmail. You will be able to change your email adress in EasyChair or have multiple email addresses associated with your account later.

You can repeat your application at any time. Another email will be sent to you.



TEEG

Create an EasyChair Account: Last Step

Hello Hiba Zuberi! To complete the creation of your account please fill out the following form. You should create the account within 30 minutes, otherwise you will have to fill out this form from scratch.

To use EasyChair, you muse	t agree to its Terms of Service <u>(view terms)</u> , <u>(download terms).</u> r Terms of Service		
Enter your personal data. First name [†] : Last name (*): Organization (*): Your personal Web page:	Hiba		
Enter your address. Phone: Address, line 1 (*): Address, line 2: City (*): Post code (*): State (US only) (*): Country (*): Enter your account information	tion. Note that user names are case-insensitive	Enter your click "C	P#06: details and Create my ount"
User name (*): Password (*): Retype the password (*):	Create my account		

STEP#07: Your account has been created.

TÉEC

Account Created

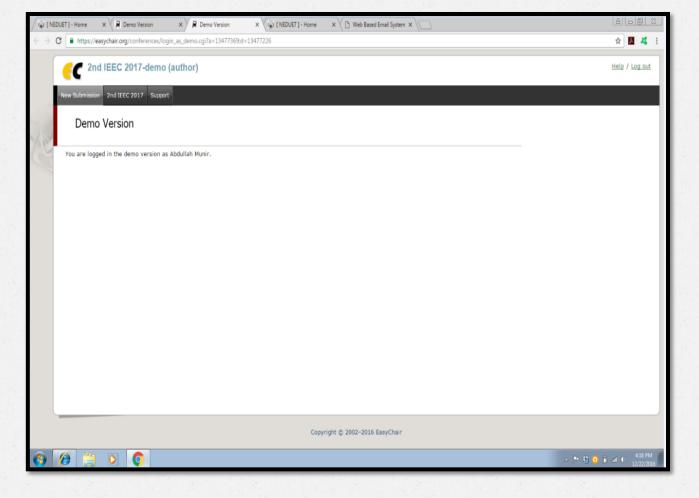
Your EasyChair account has been created.

If you want to submit to a conference hosted by EasyChair, you should find the conference Web page and follow the link to the submission page of that conference. For a general log in to EasyChair <u>click this link.</u>



Paper Submission Process





Author Information

For each of the authors please fill out the form below. Some items on the form are explained here:



- Email address will only be used for communication with the authors. It will not appear in public Web pages of this conference. The email address can be omitted for authors who are not corresponding. These authors will also have no access to the
 submission page.
- . Web site can be used on the conference Web pages, for example, for making the program. It should be a Web site of the author, not the Web site of her or his organization.
- Each author marked as a corresponding author will receive email messages from the system about this submission. There must be at least one corresponding author.

	add yourself) (click here to add an associate)
First name [†] (*):	
Last name (*):	
Email (*):	
Country (*):	\$
Organization (*):	
Web site:	
Corresponding author:	
	add yourself) (click here to add an associate)
First name [†] (*):	
Last name (*):	
Email (*):	
Country (*):	\$
Organization (*):	
Web site:	
Corresponding author:	
	add yourself) (click here to add an associate)
First name [†] (*):	
Last name (*):	
Email (*):	
Country (*):	¢
Organization (*):	
Web site:	
Corresponding author:	
Click here to add more a	uthors

<u>STEP#02:</u>

Fill out all the required information. You must use the same email address that you signed up with when creating the Easy Chair account.

STEP#03: Click here if you need to add more authors.

* Note: leave first name blank if there is no first name. If you are not sure how to divide a name into the first and last name, read the Help article about names.

<u>STEP#03</u>

Fill out the title, abstract and keywords

Title and Abstract

The title and the abstract should be entered as plain text, they should not contain HTML elements.

Title (*):		
The abstract sho	ould not exceed 500 words	
Abstract (*):		

Keywords

Type a list of keywords (also known as key phrases or key terms), one per line to characterize your submission. You should specify at least three keywords.

Keywords (*):	
	4



<u>STEP#04:</u> Upload your paper in pdf format.

Uploads

The following part of the submission form was added by 2nd IEEC 2017-demo. It has neither been checked nor endorsed by EasyChair

Paper. Upload your paper. The paper must be in PDF format (file extension .pdf) Choose File No file chosen

Ready?

Submit

If you filled out the form, press the 'Submit' button below. Do not press the button twice: uploading may take time!

Click "Submit" to submit your paper. <u>NOTE:</u> Uploading may take time so don't click twice.



<u>STEP#05:</u>

You will receive acknowledgement email for your paper submission.